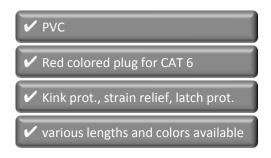


### Twisted Pair Patch Cord - Category 6 Class E - U/UTP





### **Abstract**

CAT 6 Class E, U/UTP, Twisted Pair Patch Cord, PVC, AWG 26/7, various lengths and colors available

#### **Features**

- 2x RJ45 (8P8C) connectors
- Boots with kink protection, strain relief and latch protection
- Length marking on boot
- Shielding: U/UTP (unshielded)
- Structure: 4x 2 AWG 26/7, twisted pair; incl. plastic cross separator
- Sheath: PVC

### **Product Overview**

The DIGITUS® Category 6 Class E patch cords are manufactured and tested to the ISO/IEC 11801 and DIN EN 50173 Category 6 specifications. They will guarantee the installed cabling system is compliant with the ISO & EN channel specification requirements and will provide optimum performance levels of DIGITUS® Category 6 cabling. The performance is tested up to 250 MHz inclusive performance characteristics such as near end cross talk ("NEXT").

DIGITUS® patch cords are designed and produced to fulfill the highest requirements of various application areas in full volume.

Each cable is fitted with a molded boot which comes with kink protection and strain relief.


Furthermore the boot is equipped with a latch protection that prevents the latching lever against breaking. You can easily identify the Category 6, because of the transparent red colored connector.

## **Patch Cord Matrix and Configuration**

Patch cords can be wide-ranging. Therefore we prepared a complete overview of our range, which guides you to the cable you require.

One E-Mail or one call will be enough and we will send you the latest version as a PDF file.

You can also check our Patch Cord Configuration tool on our website <u>www.digitus-professional.com</u>





## **Performance- and Specification Overview**

Conductor Stranded AWG 26/7,  $0.152 \pm 0.005$  mm Insulations HD-PE (High Density Polyethylene)

Outer sheath PVC

Overall diameter 5.0 mm ± 0.3 mm

Bending radius 8x OD

RJ45 connector  $3 \mu$  nominal gold flash over 60  $\mu$  nickel undercoat contact pins Color code Orange x White, Green x White, Blue x White, Brown x White

Wiring standard EIA/TIA 568B

Pin assignment 1:1

 $\begin{array}{ll} \text{Durability} & 750 \text{ insertion cycles} \\ \text{Contact resistance} & 30 \text{ m}\Omega \text{ maximum} \\ \text{Resistance unbalance} & 3\% \text{ maximum} \end{array}$ 

Dielectric strength 2500 VDC for 3 seconds Uninsulated resistance 150 M $\Omega$ /km minimum Operating temperature -20 °C up to +60 °

NVP 69%

Typical applications IEEE 802.3: 10BASE-T; 100BASE-T; 1000BASE-T

Norms ISO/IEC 11801-1; EN-50173; ANSI/TIA 568-C; EN 60603-7-4

Colors Various colors available on request

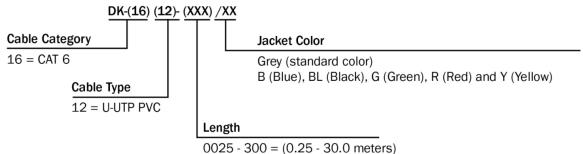
Marking Brand name, cable length and cable information

# **Transmission Properties**

Freq.	Insertion Loss	NEXT	RL	ACR-N	ACR-F	PS NEXT	PS ACR-N	PS ACRF
MHz	dB	dB	dB	dB	dB	dB	dB	dB
1.00	4.00	65.00	19.00	61.00	63.30	62.00	58.00	60.30
10.00	6.60	56.60	19.00	50.00	43.30	54.00	47.40	40.30
20.00	9.30	51.60	17.50	42.30	37.20	49.00	39.70	34.20
25.00	10.50	50.00	17.00	39.60	35.30	47.30	36.90	32.30
62.50	16.90	43.40	14.00	26.50	27.30	40.60	23.70	24.30
100.00	21.70	39.90	12.00	18.20	23.30	37.10	15.40	20.30
200.00	31.70	34.80	9.00	3.10	17.20	31.90	0.10	14.20
250.00	35.90	33.10	8.00	-2.80	15.30	30.20	-5.80	12.30

The results in the table above are typical for Category 6 Class E patch cords 2 m, 5 m up to 10 m length

## **Product Number Information**

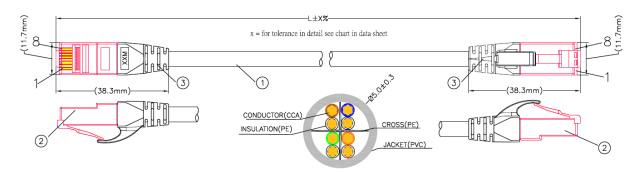




# **Length Tolerances**

Length (m)	Tolerance (mm)	Length (m)	Tolerance (mm)
0.15	+20/-6	8	+/-155
0.25	+20/-6	10	+/-200
0.5	+20/-10	12	+/-250
0.75	+20/-13	13	+/-270
1	+/-20	15	+/-310
1.5	+/-30	20	+/-400
2	+/-40	25	+/-500
2.5	+/-50	30	+/-630
3	+/-60	40	+/-840
4	+/-90	50	+/-1000
5	+/-110	70	+/-1300
6	+/-120	75	+/-1500
7	+/-140	100	+/-1800
7.5	+/-150	*The cable length is	measured from plug A to plug B

# **Technical Drawing**



MATERIAL LIST:

NO.	PARTS NAME	SPECIFICATION DESCRIPTION
1	CABLE	U/UTP [26AWG(CCA 7/0.152±0.005)*1PR]*4+PE CROSS +PVC OD:5.0±0.3mm COLOR:Assorted upon request
2	RJ45 CONNECTOR	RJ45,8P8C,TWO FORK GOLD PLATED CONTACTS RED TRANSPARENT
3	MOLDING PVC	MOLDING PVC 45P COLOR: Assorted upon request



Assmann Electronic GmbH, Auf dem Schüffel 3, 58513 Lüdenscheid, Germany, info@assmann.com, printing errors, falsities and technical changes remain reserved